
Suzhou HMY Wedding Dress Co., Ltd.











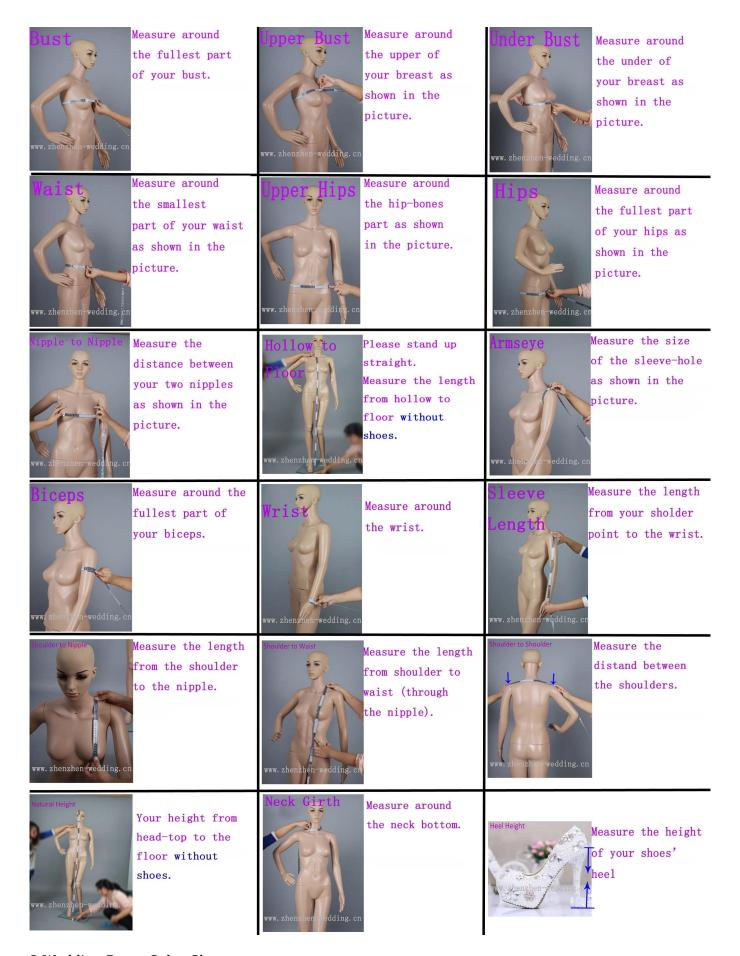
1)	Product Name	ancy beaded sweetheart neckline lace appliqued chapel train wedding gown factory						
2)) Style number ZZ-W1015							
3)	Fabric	Satin,tulle,lace and beadings						
4)	MOQ	1 piece						
5)	Service	OEM and ODM.						

6)	Color	White ,Light Ivory , Ivory and Champagne or customized								
7)	Size	ease choose from our size charts, or you can follow up our measurement instructions.								
8)	Note	ne prices don't include shipping cost and any accessories: such as gloves, wedding veils or jackets as shown in the picture.								
9)	Delivery Terms	Usually sent by Air Express such as DHL, UPS, EMS, TNT, FEDEX, ARAMEX, TOLL and so on.								
10)	Leading Time	Off-season: 10-15 days for one order; Busy-season: 20-30 days for one order.								
1 ′	Payment Terms	Western Union, Money Gram, Bank Transfer, Escrow, Visa, Master Card.								
12)	Attention	If some decoration on the dresses you want is out of stock, we will inform you before you place the order.								
13)	Packaging	Each dress in one polyester bag.								

1: Size Charts:

					Stan	dard	Dre	ss S	ize C	hart						
US Size	US Size 2		4		6		8		10		12		14		16	
Europe Size	32		34		36		38		40		42		44		46	
UK Size	6		8		10		12		14		16		18		20	
	inch	cm	inch	cm	inch	cm	inch	cm	inch	cm	inch	cm	inch	cm	inch	cm
Bust	32½	83	33½	84	34×	88	35⅓	90	36%	93	38	97	39⅓	100	41	104
Waist	25%	65	26 ½	68	27½	70	28%	72	29%	75	31	79	32%	83	34	86
Hips	35¾	91	36¾	92	37½	96	381/	98	391/	101	41%	105	42%	109	44%	112
Hollow to Hem	58	147	58	147	59	150	59	150	60	152	60	152	61	155	61	155
Natural Height	63	160	65	160	65	165	65	165	67	170	69	175	69	175	69	175
				i	Plus	Size	Dre	ss S	ize C	hart						
US Size	14W		16W		18W			20W		22W			24W		26W	
Europe Size	44W		46W		48W			50W		52W			54W		56W	
UK Size	18W		20W		22W			24W		26W			28W		30W	
	inch	cm	inch	cm	incl	n cm	inc	:h	cm	inch	cm	inc	h c	m i	nch	cm
Bust	41	104	43	109	45	114	47	7	119	49	124	5	1 13	30	53	135
Waist	34	86	36%	92	38	98	40	3/4	104	43	109	45	¥ 1°	15 4	17 ½	121
Hips	43½	110	45½	116	473	121	49	K	126	51 ½	131	53	州 13	36 5	55½	141
Hollow to Hem	61	155	61	155	61	155	6	1	155	61	155	6	1 15	55	61	155
Natural Height	69	175	69	175	69	175	69	9	175	69	175	69	9 17	75	69	175

2: Measurements Instructions:

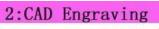


3:Wedding Dress Color Chart:



4: Processing:

1:Designing



3:Tailoring

4:Sewing

5:Ironing









6:Pleating

7:Appliques 8:Hand-sewing

9:Hand-beading

10:Checking











11:Taking photos

12:Packing

13:Shipping

14:Delivery







