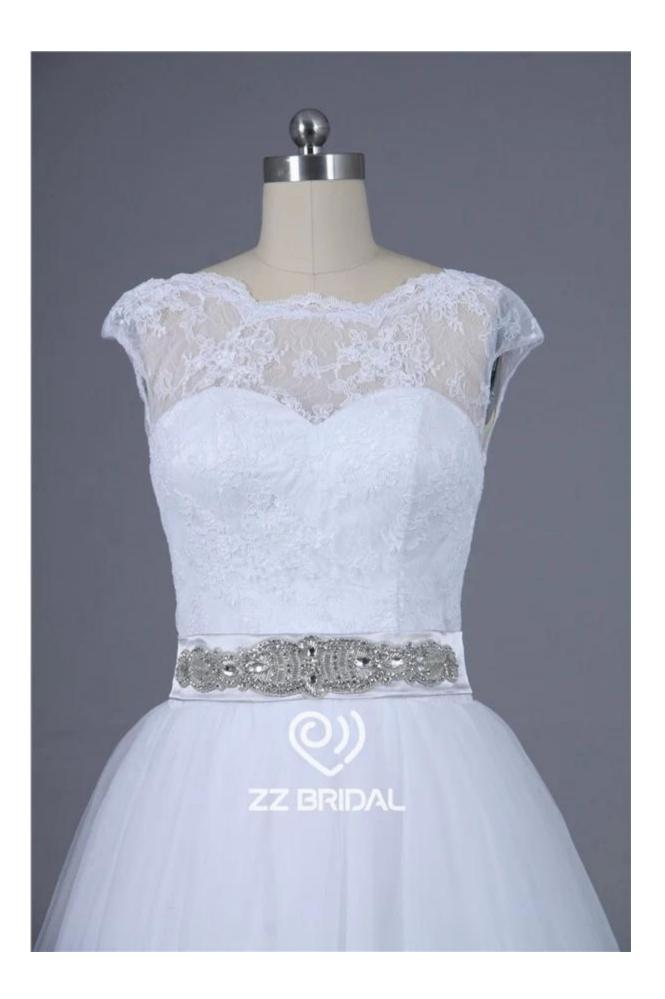
Suzhou HMY Wedding Dress Co., Ltd.







1)	Product Name	Real pictures cap sleeve beaded belt v-back soft lace a-line wedding dress manufacturer
2)	Style number	ZZ-W1026
3)	Fabric	Satin,soft lace
4)	MOQ	1 piece
5)	Service	OEM and ODM.
6)	Color	White, light ivory, ivory and champagne or customized
7)	Size	Please choose from our size charts, or you can follow up our measurement instructions.
8)	Note	The prices don't include shipping cost and any accessories: such as gloves, wedding veils or jackets as shown in the picture.

9)	Delivery Terms	Usually sent by Air Express such as DHL, UPS, EMS, TNT, FEDEX, ARAMEX, TOLL and so on.
10)	Leading Time	Off-season: 10-15 days for one order; Busy-season: 20-30 days for one order.
11)	Payment Terms	Western Union, Money Gram, Bank Transfer, Escrow, Visa, Master Card.
12)	Attention	If some decoration on the dresses you want is out of stock, we will inform you before you place the order.
13)	Packaging	Each dress in one polyester bag.

1: Size Charts:

1: Size Charts:																	
				,	Stan	dard	Dre	ss S	ize C	hart							
US Size	2		4		6		8		10		12		14		16		
Europe Size	32		34		36		3	38		40		42			46		
UK Size	6		8		10		12		14		16		18		20		
	inch	cm	inch	cm	inch	cm	inch	cm	inch	cm	inch	cm	inch	cm	inch	cm	
Bust	32½	83	33½	84	34%	88	35⅓	90	36%	93	38	97	39½	100	41	104	
Waist	25½	65	26 ½	68	27½	70	28½	72	29%	75	31	79	32⅓	83	34	86	
Hips	35¾	91	36¾	92	37¾	96	38¾	98	391/	101	41%	105	42%	109	44%	112	
Hollow to Hem	58	147	58	147	59	150	59	150	60	152	60	152	61	155	61	155	
Natural Height	63	160	65	160	65	165	65	165	67	170	69	175	69	175	69	175	
					Plus	Size	Dre	ss S	ize C	Chart	l .						
US Size	14W		16W		18W			20W		22W			24W		26W		
Europe Size	44W		46W		48W			50W		52W			54W		56W		
UK Size	18W		20W		22W			24W		26W			28W	30W		V	
	inch	cm	inch	cm	inch	n cm	inc	:h	cm	inch	cm	inc	h cı	m i	nch	cm	
Bust	41	104	43	109	45	114	47	7	119	49	124	5	1 13	30	53	135	
Waist	34	86	36%	92	38	98	40	3/4	104	43	109	45	½ 1°	15 4	17 ½	121	
Hips	43½	110	45½	116	47	121	49	Ж	126	51 ½	131	53	½ 1 3	36 5	55½	141	
Hollow to Hem	61	155	61	155	61	155	6	1	155	61	155	6	1 15	55	61	155	
Natural Height	69	175	69	175	69	175	69	9	175	69	175	69	9 17	75	69	175	

2: Measurements Instructions:

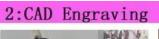



3:Wedding Dress Color Chart:



4: Processing:

1:Designing





4:Sewing

5:Ironing









6:Pleating

7:Appliques 8:Hand-sewing

9:Hand-beading

10:Checking











11:Taking photos

12:Packing

13:Shipping

14:Delivery







